



## **DUAL ENROLLMENT**

# **UPDATE**

High School Breakfast Napa Valley College October 10, 2024

### **PRESENTERS**



Cristine Tapia

Manager

Dual Enrollment and


Educational Partnerships

Napa Valley College



**Dr. Monica Ready**Assistant Superintendent of Instruction
Napa Valley Unified
School District





#### **STATEWIDE UPDATES**


- AB 359 (Holden) vetoed 9/27/24
- CDE Funds
  - CCAP and Middle College/Early CollegeGrants
  - Golden State Pathways Program (GSPP) Grant
- CLP Dual Enrollment Access Gap Tool













### **Dual Enrollment Access Gap Tool**

	Enter 2022-202				
	9th Grade/	10th Grade /	11th Grade/	12th Grade+ /	
High Schools	Under 15 years old	15 years old	16 years old	Over 16 years old	Total
Sample Junior/Senior High	5	10	15	15	45
Sample High (Continuation)	0	0	8	7	15
Sample County Community	0	0	10	10	20
Sample County Juvenile Hall/Court	0	2	5	3	10
Sample Mountain High	35	35	70	90	230
Sample Valley High	35	35	70	90	230
Sample Valley Independent Studies	5	10	15	15	45
Sample Technology High	0	0	20	20	40
Sample Oak Charter High	35	35	70	90	230
OTHER	5	10	30	60	105

Tab 4- Enter Schools

Tab 5- Enter Count by HS & Age

Tab 6- Enter Count by HS & Ethnicity







### **Dual Enrollment Access Gap Tool**

	Enter 2022-2023 Dual Enrollment Student Headcount by Ethnicity Group								
Schools	American Indian or Alaska Native	Asian	Pacific Islander	Filipino	Hispanic or Latino	African American	White	Two or More Races	Total
le Junior/Senior High	1	13	0	1	14	2	13	0	45
le High (Continuation)	1	1	0	0	0	0	13	0	15
le County Community	1	1	0	0	2	0	15	1	20
le County Juvenile Hall/Court	0	0	0	0	6	0	4	0	10
le Mountain High	0	23	1	4	46	12	142	2	230
le Valley High	0	49	1	4	48	20	108	0	230
le Valley Independent Studies	0	9	0	0	31	0	5	0	45
le Technology High	0	5	0	1	4	0	30	0	40
le Oak Charter High	0	115	2	12	34	2	62	0	230
R	1	25	1	2	0	0	73	3	105

4- Enter Schools

Tab 5- Enter Count by HS & Age

Tab 6- Enter Count by HS & Ethnicity

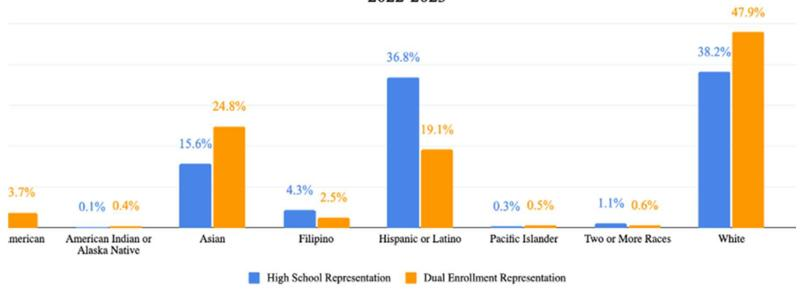






### **Dual Enrollment Access Gap Tool**

High School vs. Dual Enrollment Representation by Ethnicity 2022-2023








#### **LOCAL UPDATES**

#### **Fall 2024**

- 922 high school students enrolled in NVC classes
- 26 CCAP classes offered
- Early College Program at New Technology HS launched in August






#### LOCAL UPDATES

### **Spring 2025**

- 650 high school students expected to enroll
- 22 CCAP classes will be scheduled
- Special Permit to Attend
  - Students who have completed a CCAP or Non-CCAP permit to register for Summer 2024 or Fall 2024 classes will be exempt from completing a new permit to register for Spring 2025 classes.





#### **DUAL ENROLLMENT FACULTY**


- HS alignment with college minimum
   qualifications to teach in specific disciplines
- Stipend for HS instructors assigned to teach CCAP classes
- Funds to support CCAP faculty professional development



Minimum Qualifications for Faculty and Administrators in California Community Colleges

California Community Colleges Chancellor's Office | Sonya Christian, Chancellor





#### **COMING UP**



- Title 5 § 56700: One-time Permit to Attend (beginning Summer 2025)
- Dual Enrollment Conferences
  - CA Dual Enrollment Equity
     Conference (February 2025)
  - CCCAOE Conference (April 2025)













# **THANK YOU!**



cristine.tapia@napavalley.edu



mready@nvsud.org